

Romanian Research Impact





Content summary:

- Overview of Usage and Denials 2018 2021
- Publishing data from 2018 2021
- Publishing highlights and analytics from 2018 2021



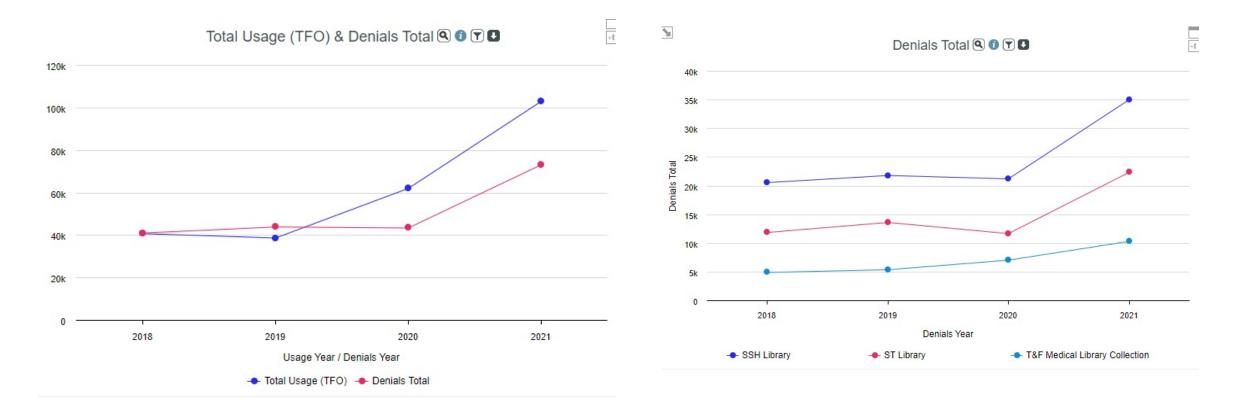
Usage and Denials

Between 2018 and 2021 in Romania





Romania usage/denials growth 2018-2021





Romania TOP 10 Denials by Subject Collection

Denials Total			
Subject Collection	2018-2021	2021 Total 🗧 🏢	2020-2021 Change ≑ 🛗
Engineering, Computing & Tec	and a	7,540	77%
Biological, Earth & Environmen	and a	7,177	108%
Medicine & Dentistry	and the	5,908	— 41%
Chemistry	and the	5,849	117%
Education	and the	5,065	83%
Business Management & Econ	and the	4,819	105%
Politics, Intnl Relations & Area	and the	4,445	60%
Psychology		3,873	= 28%
Mental Health & Social Care		2,904	= 19%
Geography, Planning, Urban &		2,898	97%



Publishing data

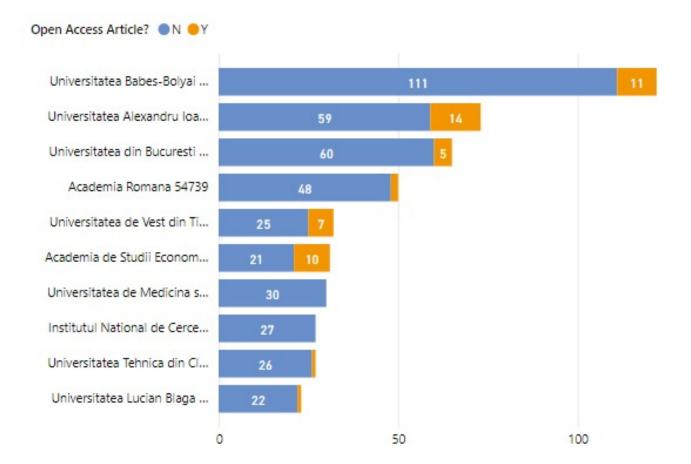
Between 2018 and 2021 in Romania





Top 10 Institutions by Number of Publications with T&F

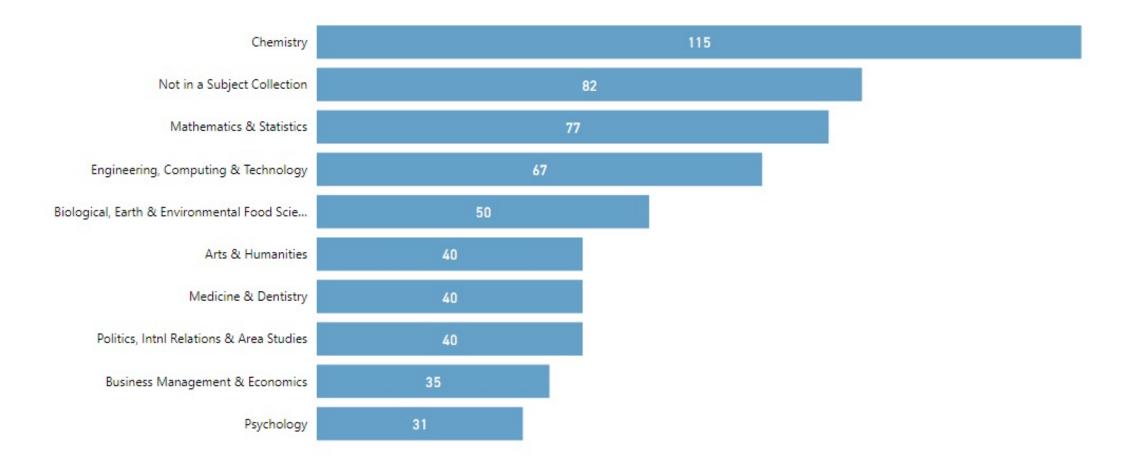
Top 10 Institutions by Number of Publications with T&F





Articles Accepted with T&F by Subject Collection – Top 10

Articles Accepted with T&F by Primary Subject Collection - Top 10





Number of Publications with T&F by Institution

Ringgold Name	2018	2019	2020	2021	Total
Universitatea Babes-Bolyai	30	26	30	36	122
Universitatea Alexandru Ioan Cuza		17	19	21	73
Universitatea din Bucuresti	14	9	18	24	65
Academia Romana	8	15	18	9	50
Universitatea de Vest din Timisoara	7	7	9	9	32
Academia de Studii Economice din Bucuresti	6	7	8	10	31
Universitatea de Medicina si Farmacie Iuliu Hatieganu	10	10	7	3	30
Institutul National de Cercetare Dezvoltare pentru Tehnologii Izotopice si Moleculare	6	3	17	1	27
Universitatea Tehnica din Cluj-Napoca	13	3	4	7	27
Universitatea Lucian Blaga din Sibiu	3	8	7	5	23
Universitatea Transilvania din Brasov	7	4	5	2	18
Universitatea Politehnica din Bucuresti	2	6	1	7	16
Universitatea de Medicina si Farmacie Carol Davila	2	2	3	8	15
Universitatea din Craiova	3	8	3	1	15
Universitatea Politehnica din Timisoara	3	2	3	7	15
Universitatea de Medicina si Farmacie Gr T Popa Iasi	4		6	4	14
Universitatea Ovidius din Constanta	5	3	2	3	13
Universitatea Tehnica Gheorghe Asachi din Iasi	4	2	3	2	11
Scoala Nationala de Studii Politice si Administrative	2	1	2	5	10
Universitatea Dunarea de Jos din Galati	4	1	5		10



Publishing data

Highlights and analytics from 2018 – 2021







Introductory Message

To develop your understanding on the impactful research produced as a result of your agreement with Taylor & Francis, we have highlighted statistics and selected case studies to demonstrate the wider impact and value generated.

Using tools such as the Altmetric Explorer we were able to track and collate mentions and shares across mainstream channels and social media. This enabled us to analyze conversations and identify articles that are having a broader impact on society.



Top Performers at a glance (2018-2021)

The more favorable attitude of the citizens toward GMOs supports a new regulatory framework in the European Union

Beliefs in conspiracy theories, intolerance of uncertainty, and moral disengagement during the coronavirus crisis

Intentions to be Vaccinated Against COVID-19: The Role of Prosociality and Conspiracy Beliefs across 20 Countries Evictions as infrastructural events

New safety signals assessed by the Pharmacovigilance Risk Assessment Committee at EU level in 2014–2017

COVID-19 in Romania: transnational labour, geopolitics, and the Roma 'outsiders'



Taylor & Francis Group

Insights

Here are several highlights to provide a topline overview of your top performers between 2018 and 2021

Overall, articles by Romanian researchers have had 844 mentions across social, news, policy & patents, and other

University of Bucharest is the top affiliation, with 115 mentions and 24 outputs

GM Crops & Food is the top journal with 110 multimedia mentions

The top subject area is **Studies in Human Society** with 281 mentions and 49 outputs

Twitter mentions spiked in **August 2020** at the publication of 'The more favorable attitude of the citizens toward GMOs supports a new regulatory framework in the European Union'

There have been **161 news stories** about this content by 129 unique news outlets in 20 countries



Insights

Here are several highlights to provide a topline overview of your top performers between 2018 and 2021

TOP 3 Institutions in Romania

University of Bucharest is the top affiliation, with 115 mentions and 24 outputs

Alexandru Ioan Cuza University has 114 mentions and 18 outputs



National Institute of Research and Development for Biological Science has 113 mentions and 2 outputs



Insights

Here are several highlights to provide a topline overview of your top performers between 2018 and 2021

TOP 3 Subject Areas in Romania

The top subject area is **Studies in Human Society** with **281 mentions** and **49 outputs**



The 2nd best is **Medical and Health Sciences** with **201 mentions** and **48 outputs**

The 3rd best subject area is **Technology** with **112 mentions** and **3 outputs**



Policy & Patent

	Disinformation and propaganda Policy document published by The Publications Office of the European Union	2020-11-12 12.00 AM UTC Improving pandemic preparedness and management Policy document published by The Publications Office of the European Union
	Cites the following research outputs [show 139 more]: The spread of true and false news online Article in Science, March 2018	Cites the following research outputs [show 172 more]: Aerosol and Surface Stability of SARS-CoV-2 as Compared with SARS-CoV-1 Article in New England Journal of Medicine, April 2020
	Less than you think: Prevalence and predictors of fake news dissemination on Facebook Article in Science Advances, January 2019	Physical distancing, face masks, and eye protection to prevent person-to-person transmission of SARS-CoV-2 and COVID-19: a systematic review and met Article in The Lancet, June 2020
••••		•
15 💼 🕻	OECD Education Working Papers Policy document published by Organisation for Economic Co-operation and Development (OECD)	2020-10-30 T2:00 AM UTC Public Debt Sustainability and Debt Dynamics: The Case of Tanzania Policy document published by Uongozi Institute
		12:00 AM UTC Public Debt Sustainability and Debt Dynamics: The Case of Tanzania

Policy: These eight articles have been cited in policy documents. The first document by The Publications Office of the EU cites 141 Romanian research outputs, while another cites 174 research outputs. This is illustrating Romanian articles are aiding policy proving their quality and value.



A Deep Dive through the Twitter lens

With 94% of mentions being on social media, it is important to leverage platforms that spark the most discussion and debate



There have been 770 tweets about these articles by 541 unique tweeters in 55 countries



Top 3 countries: UK (83), US (76), Romania (69)



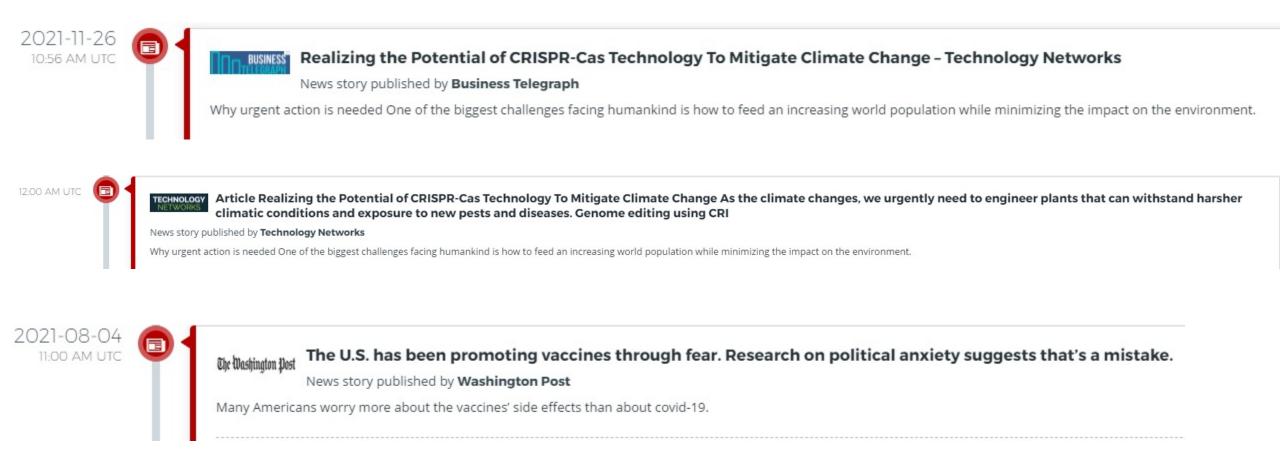
Gabriel Camara – top tweeter (PhD and lecturer of Human Geography at UAIC Romania)) followed by Alin Velea (Materials Research Scientist & Group Leader at National Institute of Materials Physics in Romania)





News Features

Romanian research outputs are cited in a variety of prestigious journals, highlighting the breadth and depth of reach





High impact paper: Institutul National de Cercetare-Dezvoltare pentru Stiinte Biologice Bucuresti



TitleThe more favorable attitude of the toward GMOs supports a new regi framework in the European UnionPublished inGM Crops & Food August 2020		a new regulatory	
DOI	10.1080/21645698.2020).1795525	
BUSINESS		TECHNOLOGY NETWORKS	

In the top 5% of all research outputs scored by Altmetric One of the highest-scoring outputs from this source (#15 of 190)



High impact paper: Institutul National de Cercetare-Dezvoltare pentru Stiinte Biologice Bucuresti



Title	Beliefs in conspiracy theories, intolerance of uncertainty, and moral disengagement during the coronavirus crisis
Published in	Ethics & Behavior November 2020
DOI	10.1080/10508422.2020.1843171

The Washington Post

In the top 25% of all research outputs scored by Altmetric One of the highest-scoring outputs from this source (#15 of 267) High Attention Score compared to outputs of the same age (#1 of 6)



Thank you! For any questions please write us an email at sales@e-nformation.ro

